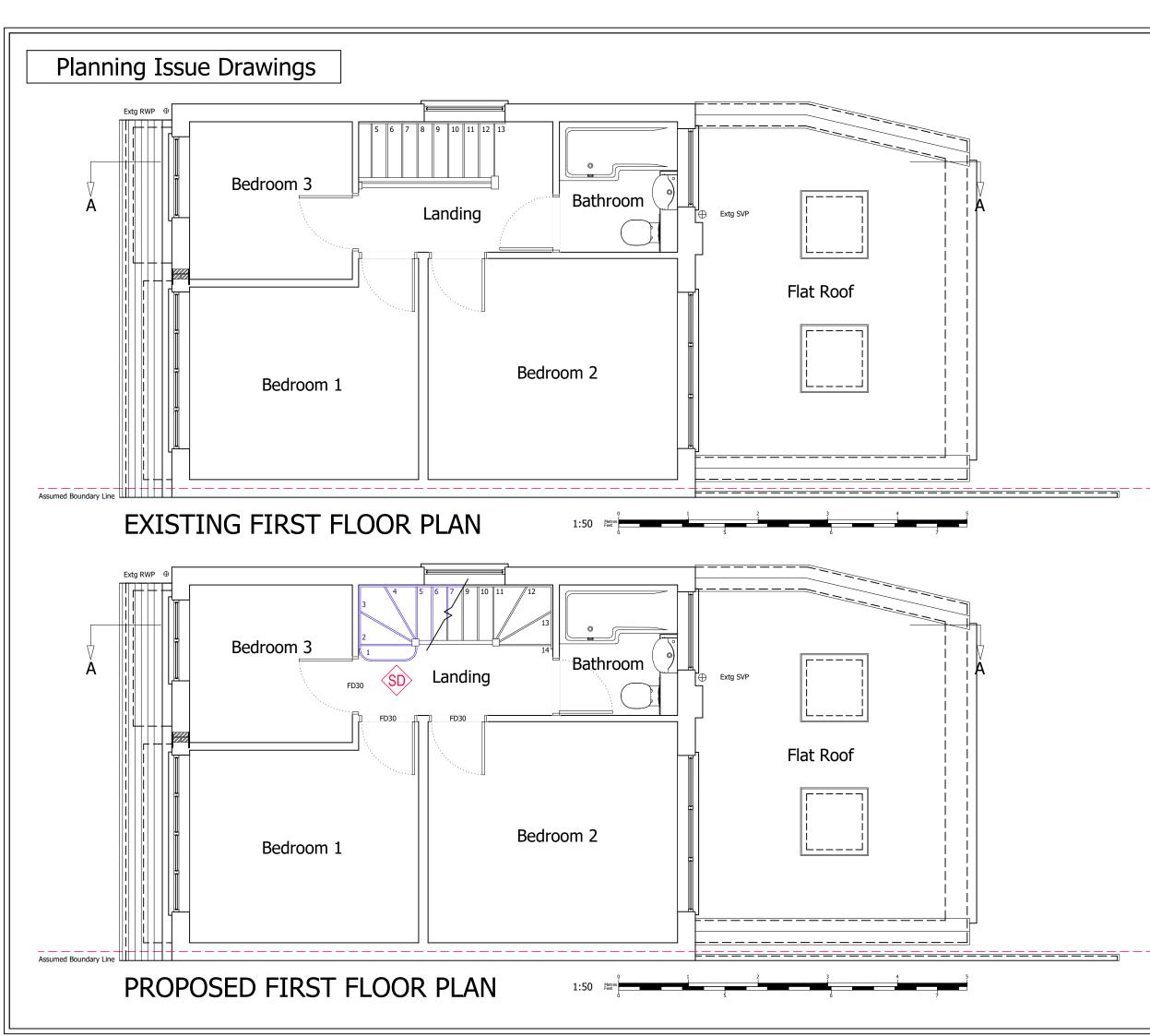
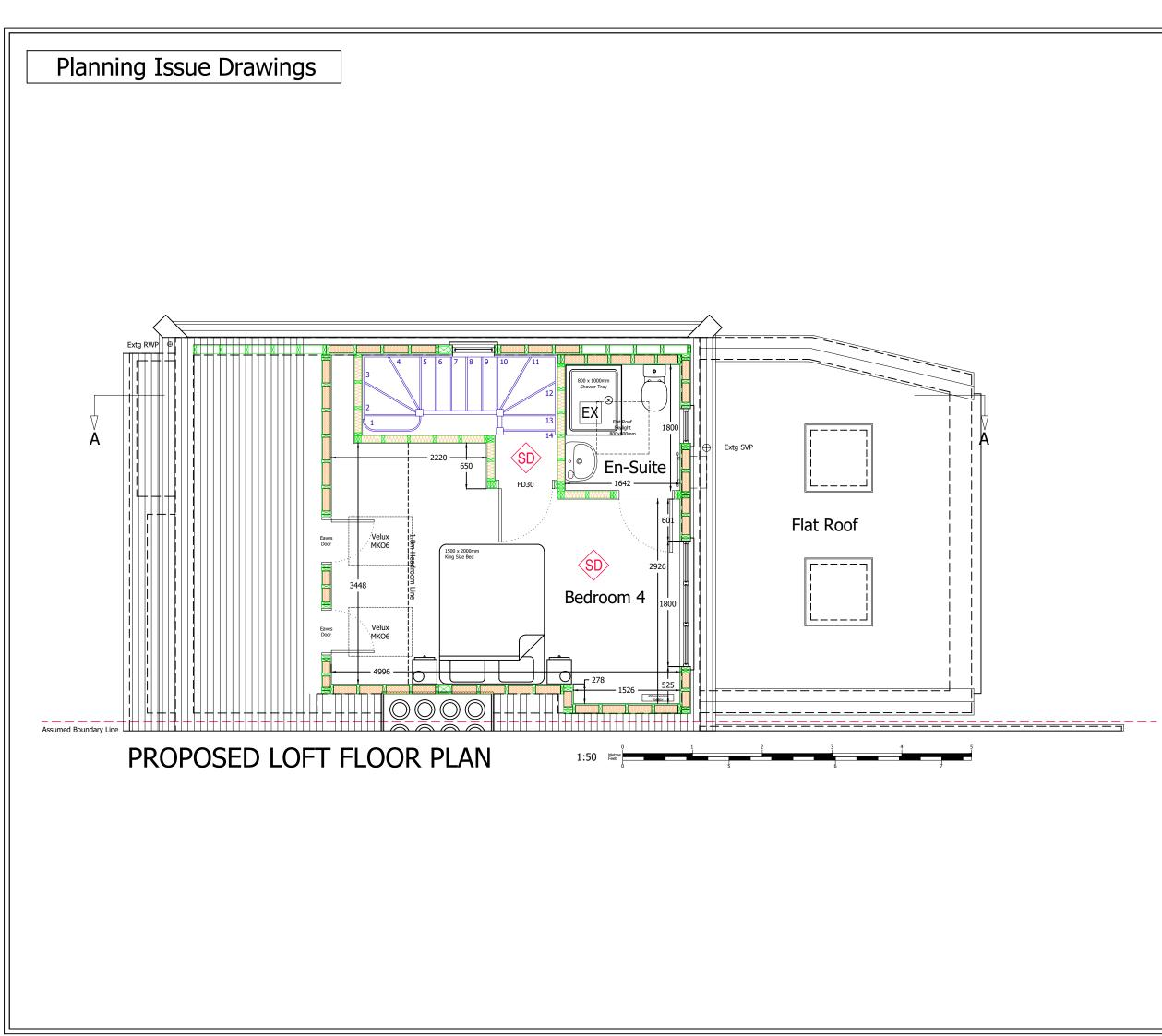


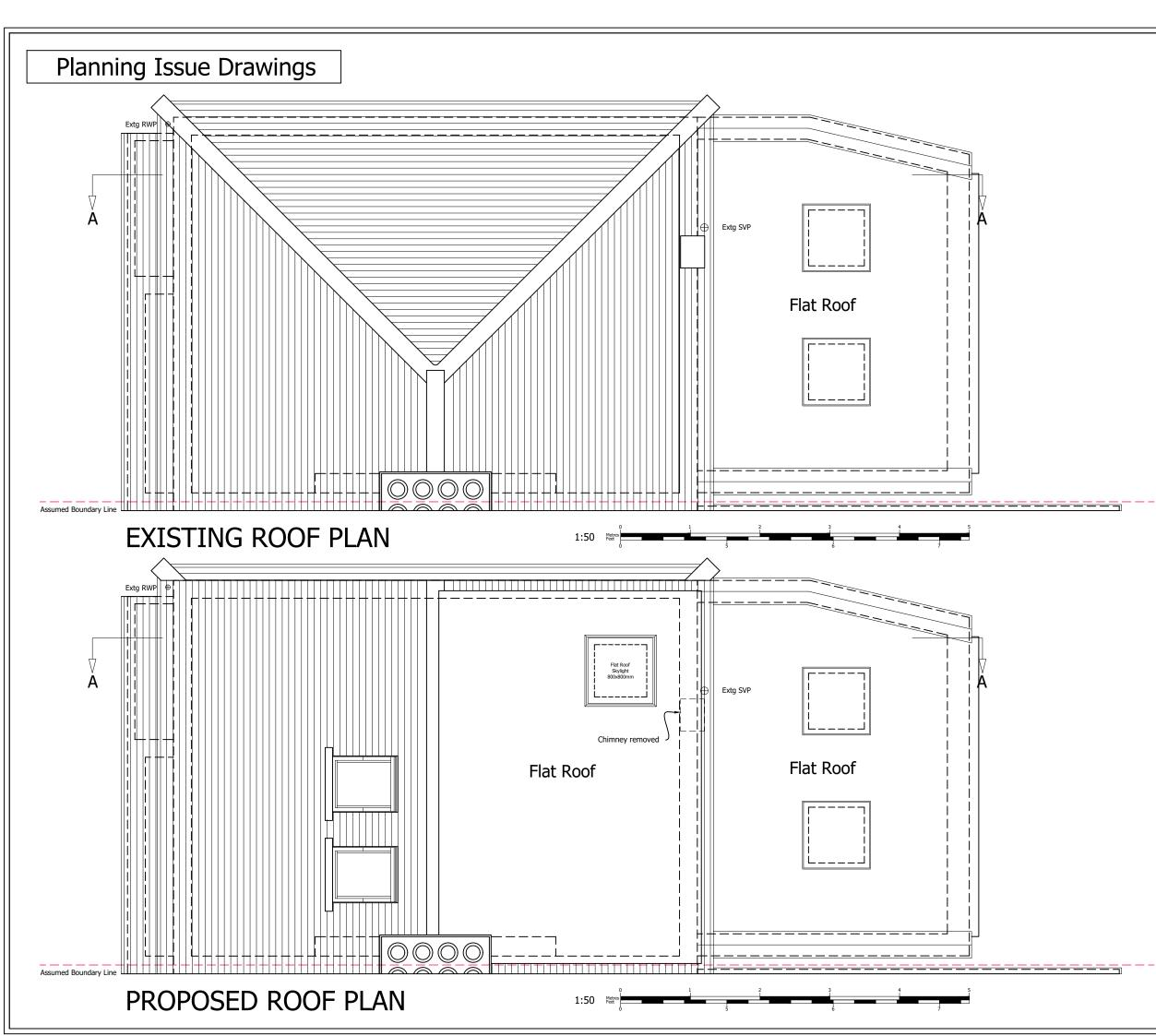
© Copyright.	
This drawing is the su Property Rights includ design rights. You must loan or submit this dra party without the writ author.	ling copyright and not reproduce, copy, awing to any other
Dimensions whether sca Planning & Building Co The General Contractor verification of all dime must inform the author prior to the setting of materials.	ntrol approvals only. is responsible for the ensions on site and of any discrepancies
IT IS THE HOM RESPONSIBILITY TO WALL, LINE OF JUNC OF ADJACENT E AGREEM	O OBTAIN PARTY CTION OR NOTICE EXCAVATION
Client Name (s):	
Mr & Mrs	Sample
Site Address:	
1 Sampl Sample SAM	Town
Local Authority:	
Elmbr	idge
Project Description	:
Loft Con	version
Drawing Title:	
Existing & Proposed	Ground Floor Plans
Drawing Number:	Revision:
Drawing 1	
Date issued:	Drawn by:
Date issueu.	
00/00/0000	JW



 Copyright. This drawing is the subject of Intellector Property Rights including copyright a design rights. You must not reproduce, cop loan or submit this drawing to any oth party without the written consent of t author. Dimensions whether scaled or figured are for Planning & Building Control approvals or The General Contractor is responsible for t verification of all dimensions on site a must inform the author of any discrepance prior to the setting out or ordering materials. IT IS THE HOME OWNERS RESPONSIBILITY TO OBTAIN PARTY WALL, LINE OF JUNCTION OR NOTIC OF ADJACENT EXCAVATION AGREEMENTS. Client Name (s): Mr & Mrs Sample
Property Rights including copyright a design rights. You must not reproduce, cop loan or submit this drawing to any oth party without the written consent of t author. Dimensions whether scaled or figured are f Planning & Building Control approvals or The General Contractor is responsible for t verification of all dimensions on site a must inform the author of any discrepance prior to the setting out or ordering materials. IT IS THE HOME OWNERS RESPONSIBILITY TO OBTAIN PARTY WALL, LINE OF JUNCTION OR NOTIC OF ADJACENT EXCAVATION AGREEMENTS.
Planning & Building Control approvals on The General Contractor is responsible for the verification of all dimensions on site a must inform the author of any discrepance prior to the setting out or ordering materials. IT IS THE HOME OWNERS RESPONSIBILITY TO OBTAIN PARTY WALL, LINE OF JUNCTION OR NOTICE OF ADJACENT EXCAVATION AGREEMENTS.
RESPONSIBILITY TO OBTAIN PARTY WALL, LINE OF JUNCTION OR NOTIC OF ADJACENT EXCAVATION AGREEMENTS.
Mr. & Mrs Sampla
Site Address:
1 Sample Road Sample Town SAM PLE
Local Authority:
Elmbridge
Project Description:
Loft Conversion
Drawing Title:
Existing & Proposed First Floor Plan
Drawing Number: Revision:
Drawing 2
Date issued: Drawn by:
WL 0000/0000
Scale: 1:50 @ A3



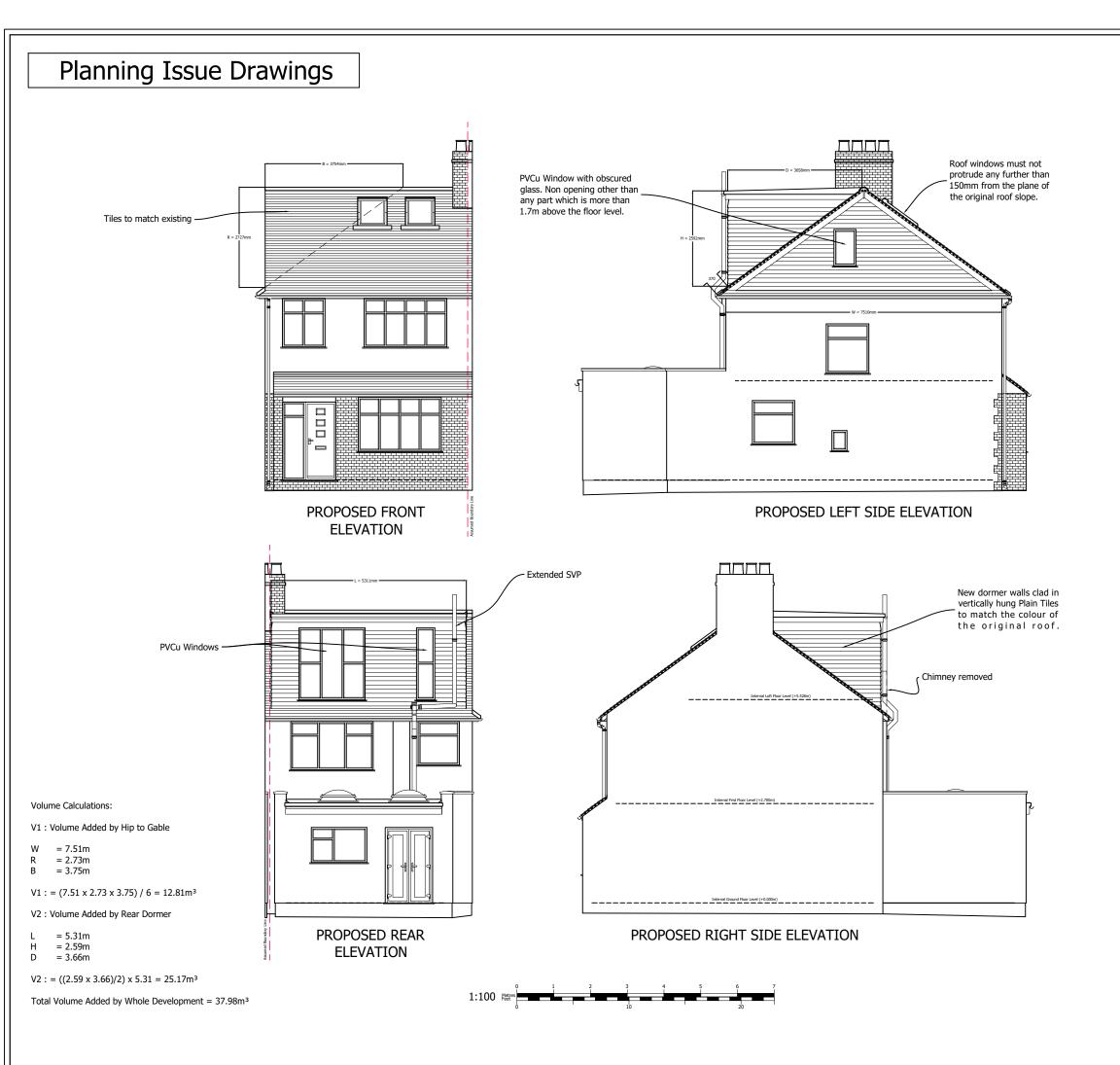
© Copyright.	
This drawing is the sub Property Rights includir design rights. You must no loan or submit this draw party without the writte author.	ng copyright and ot reproduce, copy, ving to any other
Dimensions whether scale Planning & Building Cont The General Contractor is verification of all dimen- must inform the author of prior to the setting ou materials.	rol approvals only. responsible for the sions on site and f any discrepancies
IT IS THE HOME RESPONSIBILITY TO WALL, LINE OF JUNCT OF ADJACENT EX AGREEME	OBTAIN PARTY ION OR NOTICE CAVATION
Client Name (s):	
Mr & Mrs S	Sample
Site Address:	
1 Sample Sample T SAM P	own
Local Authority:	
Elmbric	lge
Project Description:	
Loft Conve	ersion
Drawing Title:	
Proposed Loft	Floor Plan
Drawing Number:	Revision:
Drawing 3	
Date issued:	Drawn by:
00/00/0000	JW
Scale: 1:50 @ A3	
	LL ABOUT OFTS



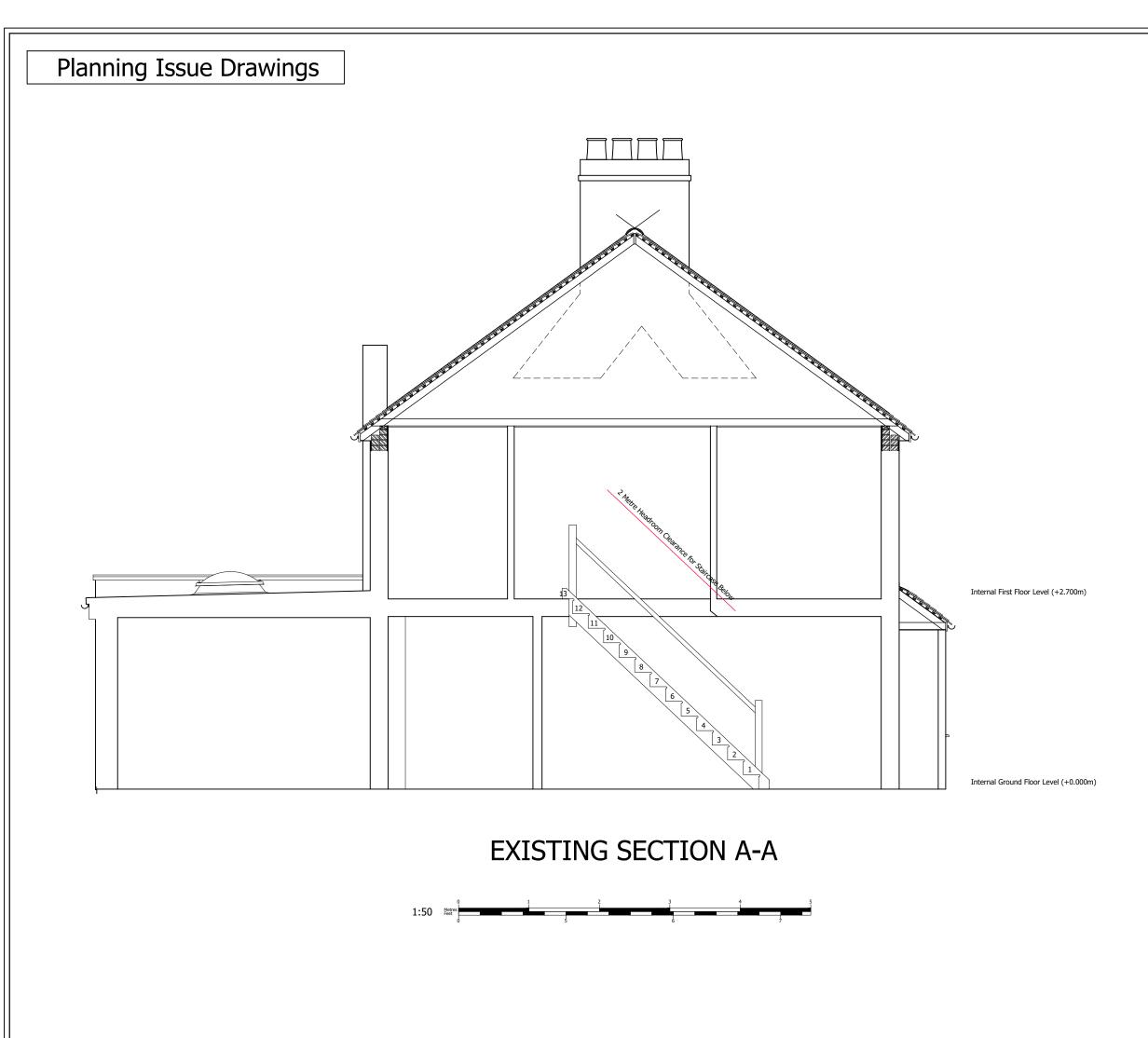
 Copyright. This drawing is the subject of Intelle Property Rights including copyright design rights. You must not reproduce, of loan or submit this drawing to any of party without the written consent of author. Dimensions whether scaled or figured and Planning & Building Control approvals The General Contractor is responsible for verification of all dimensions on site must inform the author of any discrepant prior to the setting out or ordering materials. IT IS THE HOME OWNERS RESPONSIBILITY TO OBTAIN PAR WALL, LINE OF JUNCTION OR NOT OF ADJACENT EXCAVATION AGREEMENTS. Client Name (s): Mr & Mrs Sample 	and copy, other the e for only. r the and ncies g of TY
Property Rights including copyright design rights. You must not reproduce, of loan or submit this drawing to any of party without the written consent of author. Dimensions whether scaled or figured an Planning & Building Control approvals The General Contractor is responsible for verification of all dimensions on site must inform the author of any discrepan prior to the setting out or ordering materials. IT IS THE HOME OWNERS RESPONSIBILITY TO OBTAIN PAR WALL, LINE OF JUNCTION OR NOT OF ADJACENT EXCAVATION AGREEMENTS.	and copy, other the e for only. r the and ncies g of TY
Planning & Building Control approvals The General Contractor is responsible for verification of all dimensions on site must inform the author of any discrepan prior to the setting out or ordering materials. IT IS THE HOME OWNERS RESPONSIBILITY TO OBTAIN PAR WALL, LINE OF JUNCTION OR NOT OF ADJACENT EXCAVATION AGREEMENTS.	only. r the and ncies g of
RESPONSIBILITY TO OBTAIN PAR WALL, LINE OF JUNCTION OR NOT OF ADJACENT EXCAVATION AGREEMENTS. Client Name (s):	
Mr & Mrs Sample	
Site Address:	
1 Sample Road Sample Town SAM PLE	
Local Authority:	
Elmbridge	
Project Description:	
Loft Conversion	
Drawing Title:	
Existing & Proposed Roof Plans	;
Drawing Number: Revision:	
Drawing 4	
Date issued: Drawn by	/:
WL 0000/00/00	
Scale: 1:50 @ A3	
ALL ABC)U ⁻
LOF	ГС



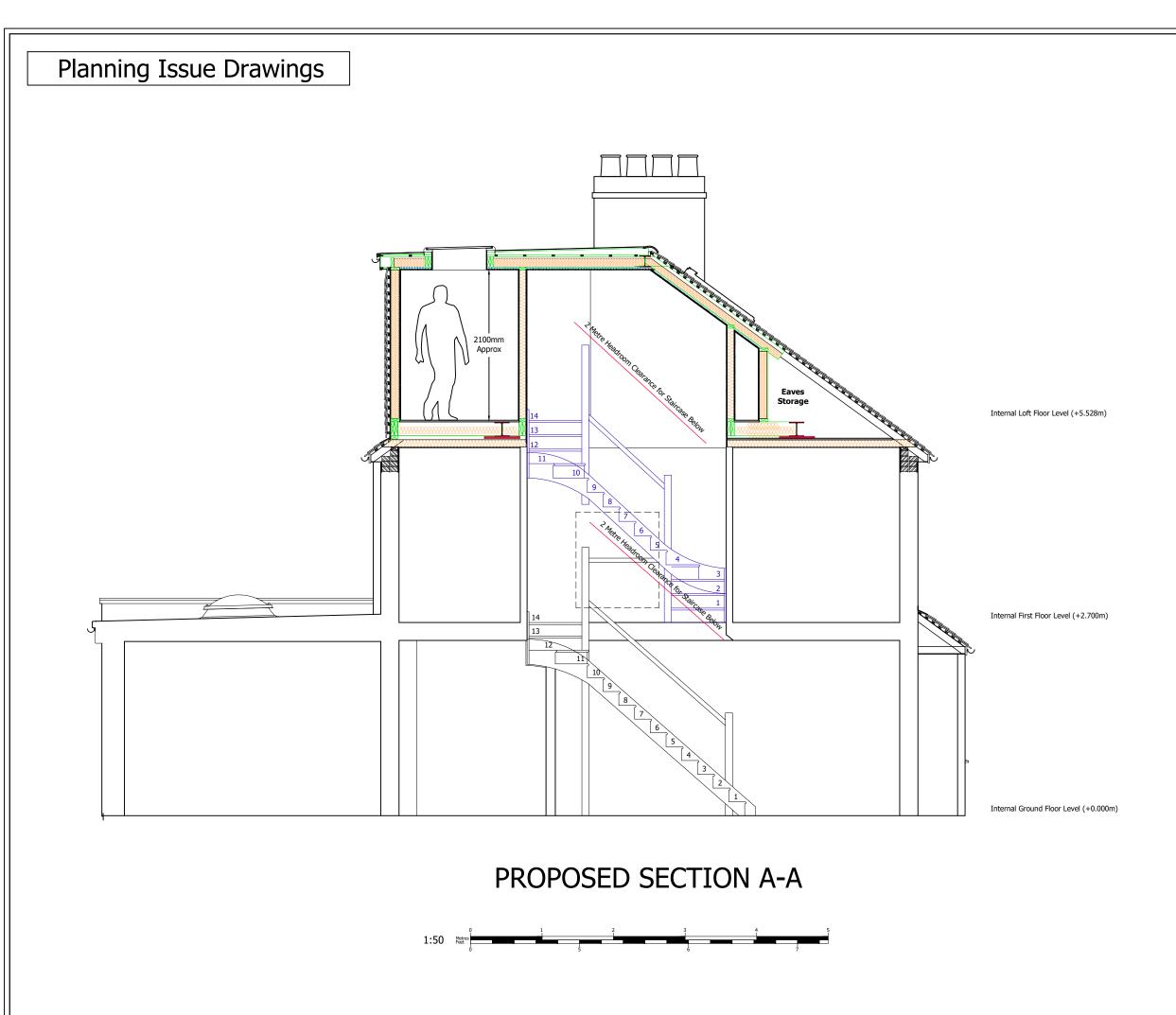
Convright	
© Copyright.	
This drawing is the s Property Rights includesign rights. You must loan or submit this of party without the wr author.	uding copyright and t not reproduce, copy, Irawing to any other
Dimensions whether so Planning & Building C The General Contracto verification of all dim must inform the autho prior to the setting materials.	ontrol approvals only. r is responsible for the nensions on site and r of any discrepancies
IT IS THE HO RESPONSIBILITY 1 WALL, LINE OF JUN OF ADJACENT AGREE	TO OBTAIN PARTY ICTION OR NOTICE EXCAVATION
Client Name (s):	
Mr & Mr	rs Sample
Site Address:	
Sampl	ble Road le Town 1 PLE
Local Authority:	
Elmt	oridge
Project Description	n:
Loft Co	nversion
Drawing Title:	
	Elevations
Drawing Number:	
Drawing 5	
Date issued:	Drawn by:
	JW
00/00/0000	
00/00/0000 Scale: 1:100 @	



© Copyright.	
Property Rights in design rights. You m loan or submit this	e subject of Intellectual cluding copyright and just not reproduce, copy, drawing to any other written consent of the
Planning & Building The General Contract verification of all c must inform the aut	scaled or figured are for Control approvals only. tor is responsible for the limensions on site and hor of any discrepancies og out or ordering of
RESPONSIBILIT WALL, LINE OF JU OF ADJACEN	IOME OWNERS Y TO OBTAIN PARTY JNCTION OR NOTICE IT EXCAVATION EMENTS.
Client Name (s):	
Mr &	Mrs Sample
Site Address:	
Sam	mple Road nple Town AM PLE
Local Authority:	
Eli	mbridge
Project Descript	ion:
Loft	Conversion
Drawing Title:	
Propose	ed Elevations
Drawing Numbe	r: Revision:
Drawing 6	
	Drawn by:
Date issued:	Diawii by.
Date issued: 00/00/0000	JW



Property design rig loan or a party with author. Dimensio Planning The Gene verification must infor prior to materials	wing is the Rights inc ghts. You mu submit this thout the w ns whether s & Building (eral Contract on of all dii orm the auth the setting	subject of Intellectual cluding copyright and ust not reproduce, copy, drawing to any other written consent of the scaled or figured are for Control approvals only. or is responsible for the mensions on site and or of any discrepancies
Property design rig loan or a party with author. Dimensio Planning The Gene verification must infor prior to materials	Rights inc ghts. You mu submit this thout the w ns whether s & Building (eral Contracto on of all dii orm the auth the setting	scaled or figured are for Control approvals only. or is responsible for the mensions on site and
Planning The Gene verification must infor prior to materials	& Building (eral Contracto on of all dii orm the auth the setting	Control approvals only. or is responsible for the mensions on site and
Г		g out or ordering of
WALL, I	NSIBILITY LINE OF JUI ADJACEN	OME OWNERS TO OBTAIN PARTY NCTION OR NOTICE T EXCAVATION EMENTS.
Client N	Name (s):	
	Mr & M	1rs Sample
Site Ad	dress:	
	Samp	nple Road ble Town M PLE
Local A	uthority:	
	Elm	nbridge
Project	Descriptio	on:
	Loft C	onversion
Drawin	g Title:	
	Existing	Section A-A
Drawin	g Number:	: Revision:
Drawi	ng 7	
Date is:	sued:	Drawn by:
00/00/0	000	JW
	1:50 @ /	
		ALL ABOUT
		LOFTS



(C)	Convright	
This c Proper design	ty Rights in rights You m	e subject of Intellectual cluding copyright and ust not reproduce, copy, drawing to any other
	without the v	drawing to any other written consent of the
Plannin The G verifica must i	ng & Building eneral Contrac ation of all d nform the autl to the settin	scaled or figured are for Control approvals only. tor is responsible for the imensions on site and nor of any discrepancies g out or ordering of
	PONSIBILITY L, LINE OF JU OF ADJACEN	OME OWNERS (TO OBTAIN PARTY INCTION OR NOTICE IT EXCAVATION EMENTS.
Clien	t Name (s):	
	Mr & I	Mrs Sample
Site /	Address:	
	Sam	nple Road ple Town AM PLE
Local	Authority:	
	Elr	nbridge
Proje	ect Descripti	on:
	Loft (Conversion
Draw	ving Title:	
	Propose	d Section A-A
Draw	ving Number	r: Revision:
Dra	wing 8	
Date	issued:	Drawn by:
		JW
00/00)/0000	511