

© Copyright.

This drawing is the subject of Intellectual Property Rights including copyright and design rights. You must not reproduce, copy, loan or submit this drawing to any other party without the written consent of the

Dimensions whether scaled or figured are for Planning & Building Control approvals only. The General Contractor is responsible for the verification of all dimensions on site and must inform the author of any discrepancies prior to the setting out or ordering of materials.

IT IS THE HOME OWNERS **RESPONSIBILITY TO OBTAIN PARTY** WALL, LINE OF JUNCTION OR NOTICE OF ADJACENT EXCAVATION AGREEMENTS.

Client Name (s):

Mr & Mrs Sample

Site Address:

1 Sample Road Sample Town SAM PLE

Local Authority:

Bracknell Forest

Project Description:

Drawing Title:

Existing & Proposed Ground Floor Plans

Drawing Number: Revision:

Drawing 1

Date issued: Drawn by:

00/00/0000

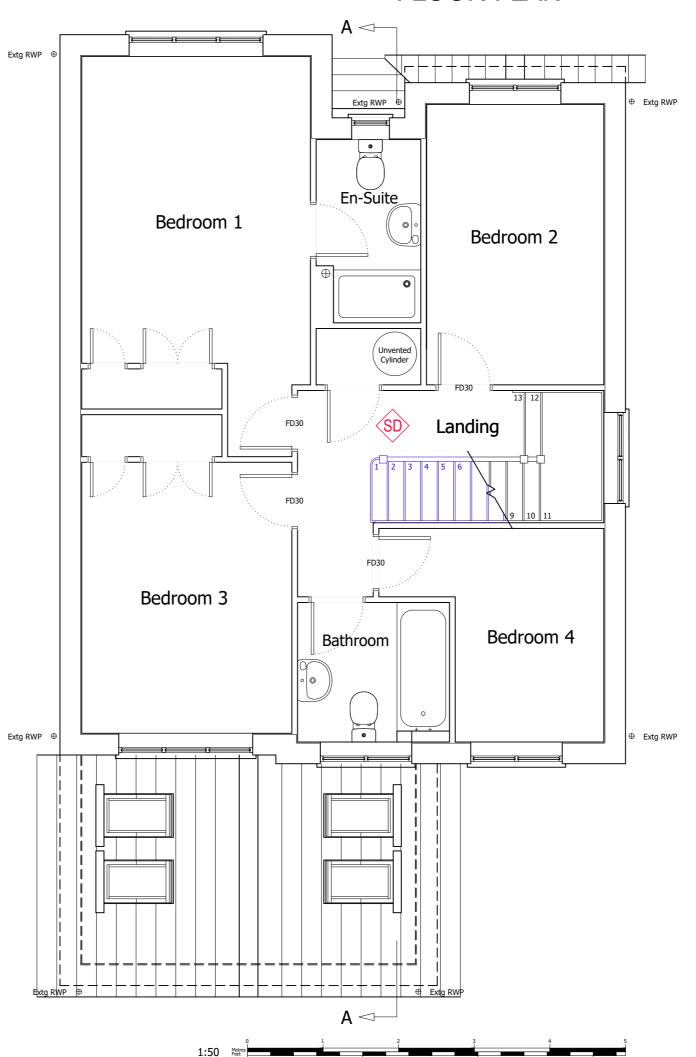


FLOOR PLAN En-Suite Bedroom 1 Bedroom 2 Landing Bedroom 3 Bedroom 4 Bathroom • Extg RWP Extg RWP

 $A \triangleleft \Box$

EXISTING FIRST

PROPOSED FIRST FLOOR PLAN



© Copyright.

This drawing is the subject of Intellectual Property Rights including copyright and design rights. You must not reproduce, copy, loan or submit this drawing to any other party without the written consent of the

Dimensions whether scaled or figured are for Planning & Building Control approvals only. The General Contractor is responsible for the verification of all dimensions on site and must inform the author of any discrepancies prior to the setting out or ordering of materials.

IT IS THE HOME OWNERS RESPONSIBILITY TO OBTAIN PARTY WALL, LINE OF JUNCTION OR NOTICE OF ADJACENT EXCAVATION AGREEMENTS.

Client Name (s):

Mr & Mrs Sample

Site Address:

1 Sample Road Sample Town SAM PLE

Local Authority:

Bracknell Forest

Project Description:

Drawing Title:

Existing & Proposed First Floor Plans

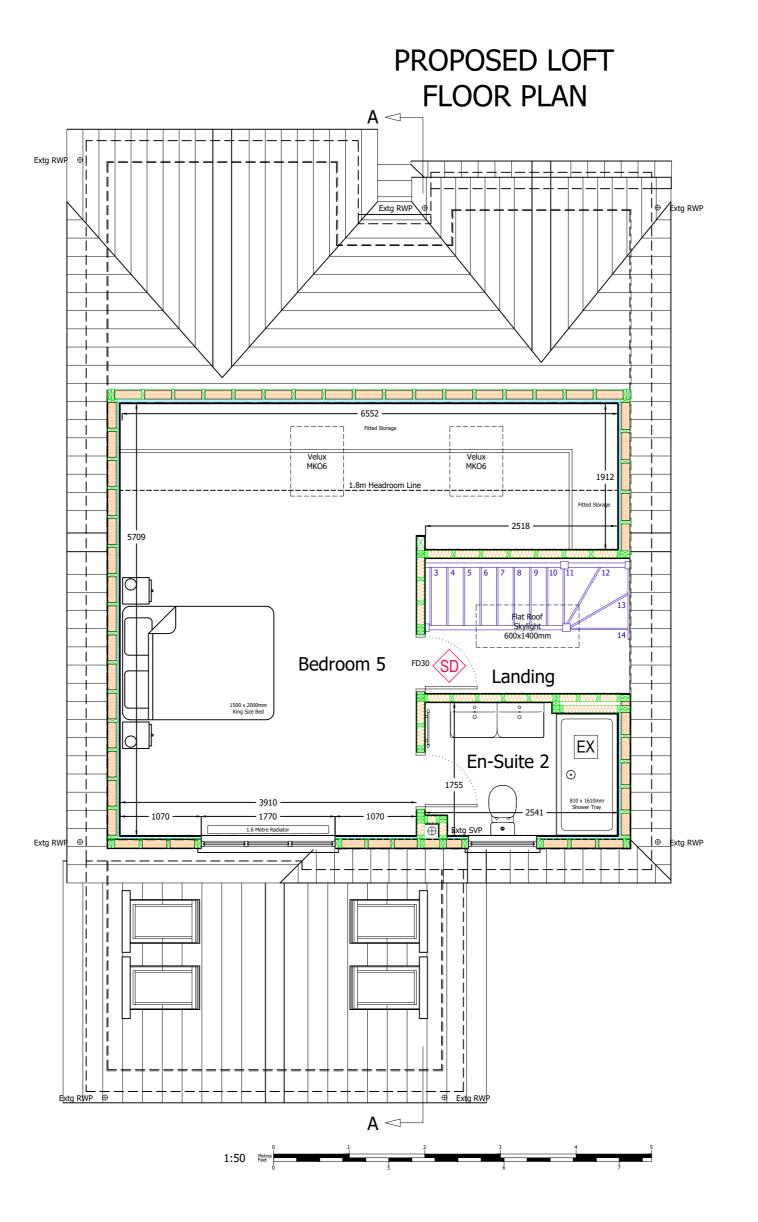
Drawing Number: Revision:

Drawing 2

Date issued: Drawn by:

00/00/0000





© Copyright.

This drawing is the subject of Intellectual Property Rights including copyright and design rights. You must not reproduce, copy, loan or submit this drawing to any other party without the written consent of the author.

Dimensions whether scaled or figured are for Planning & Building Control approvals only. The General Contractor is responsible for the verification of all dimensions on site and must inform the author of any discrepancies prior to the setting out or ordering of materials.

IT IS THE HOME OWNERS
RESPONSIBILITY TO OBTAIN PARTY
WALL, LINE OF JUNCTION OR NOTICE
OF ADJACENT EXCAVATION
AGREEMENTS.

Client Name (s):

Mr & Mrs Sample

Site Address:

1 Sample Road Sample Town SAM PLE

Local Authority:

Bracknell Forest

Project Description:

Loft Conversion

Drawing Title:

Proposed Loft Floor Plans

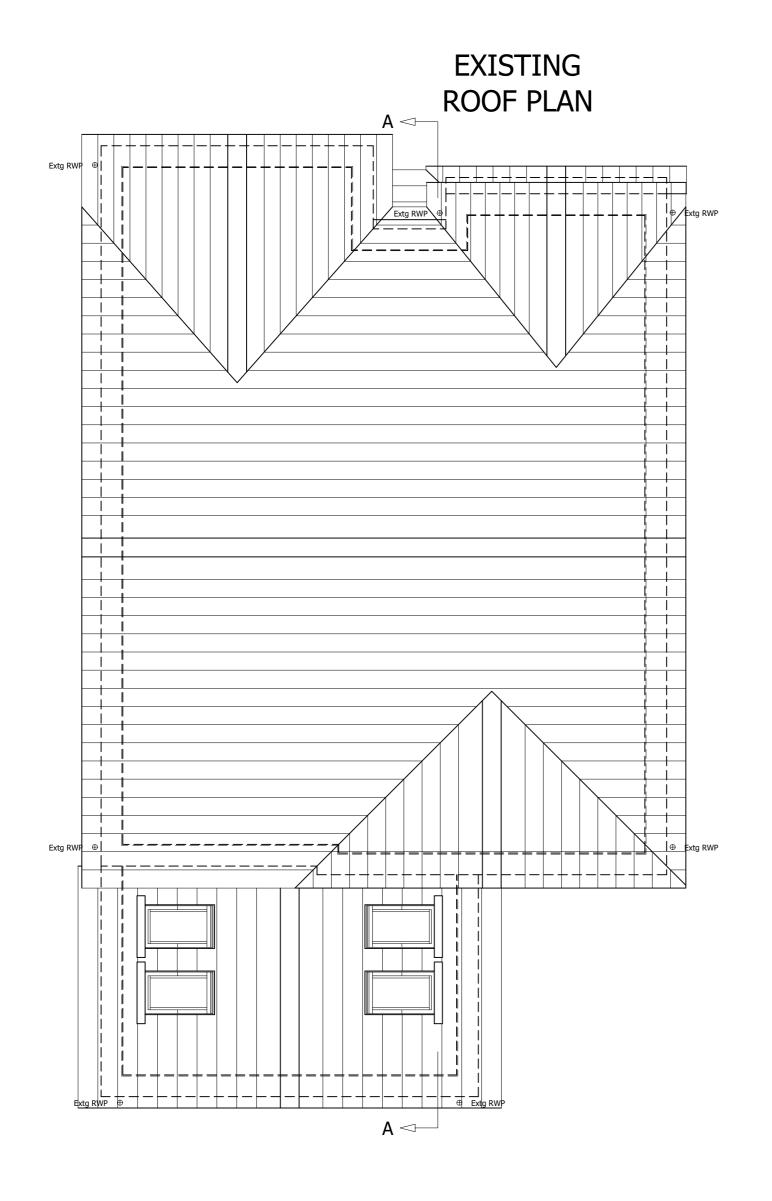
Drawing Number: Revision:

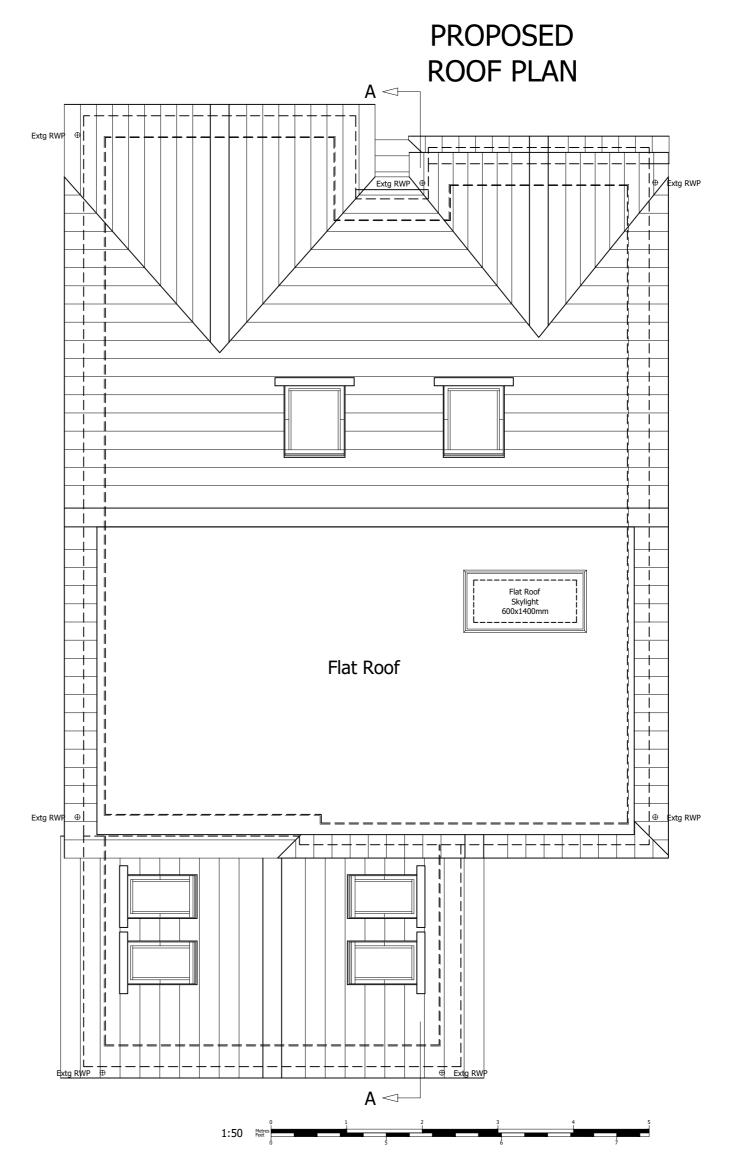
Drawing 3

Date issued: Drawn by:

00/00/0000







© Copyright.

This drawing is the subject of Intellectual Property Rights including copyright and design rights. You must not reproduce, copy, loan or submit this drawing to any other party without the written consent of the

Dimensions whether scaled or figured are for Planning & Building Control approvals only. The General Contractor is responsible for the verification of all dimensions on site and must inform the author of any discrepancies prior to the setting out or ordering of materials.

IT IS THE HOME OWNERS RESPONSIBILITY TO OBTAIN PARTY WALL, LINE OF JUNCTION OR NOTICE OF ADJACENT EXCAVATION AGREEMENTS.

Client Name (s):

Mr & Mrs Sample

Site Address:

1 Sample Road Sample Town SAM PLE

Local Authority:

Bracknell Forest

Project Description:

Drawing Title:

Existing & Proposed Roof Plans

Drawing Number: Revision:

Drawing 4

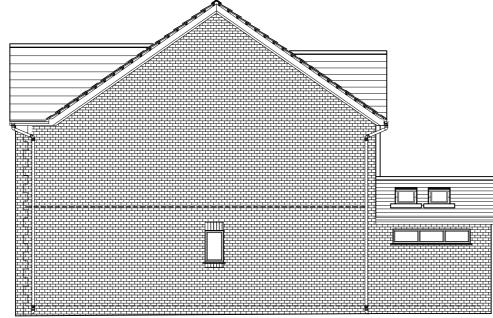
Date issued:

Drawn by:

00/00/0000







EXISTING RIGHT SIDE ELEVATION



EXISTING REAR ELEVATION



Volume Calculations:

L = 7.09m

H = 2.68m D = 3.96m

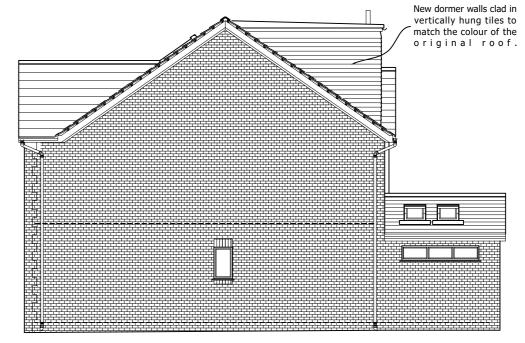
V1 : Volume Added by Rear Dormer Only

V1 : = ((2.68 x 3.96)/2) x 7.09 = 37.62m³

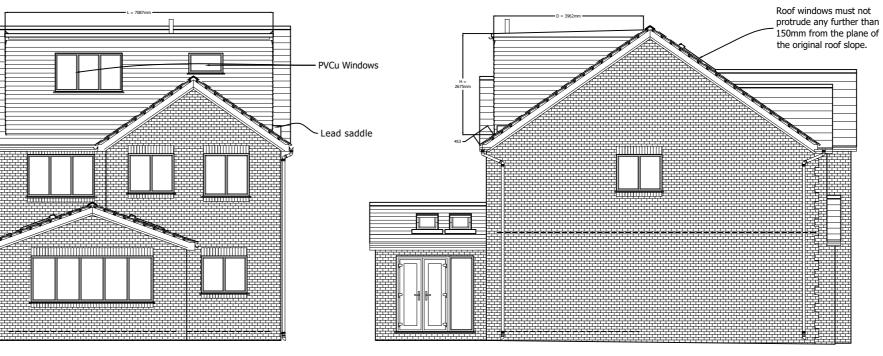




PROPOSED FRONT ELEVATION



PROPOSED RIGHT SIDE ELEVATION



PROPOSED REAR ELEVATION

PROPOSED LEFT SIDE ELEVATION

© Copyright.

This drawing is the subject of Intellectual Property Rights including copyright and design rights. You must not reproduce, copy, loan or submit this drawing to any other party without the written consent of the

Dimensions whether scaled or figured are for Planning & Building Control approvals only. The General Contractor is responsible for the verification of all dimensions on site and must inform the author of any discrepancies prior to the setting out or ordering of materials.

IT IS THE HOME OWNERS RESPONSIBILITY TO OBTAIN PARTY WALL, LINE OF JUNCTION OR NOTICE OF ADJACENT EXCAVATION AGREEMENTS.

Client Name (s):

Mr & Mrs Sample

Site Address:

1 Sample Road Sample Town SAM PLE

Local Authority:

Bracknell Forest

Project Description:

Drawing Title:

Existing & Proposed Elevations

Drawing Number: Revision:

Drawing 5

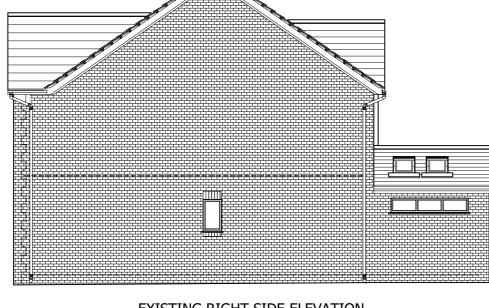
Date issued: Drawn by:

00/00/0000





EXISTING FRONT ELEVATION

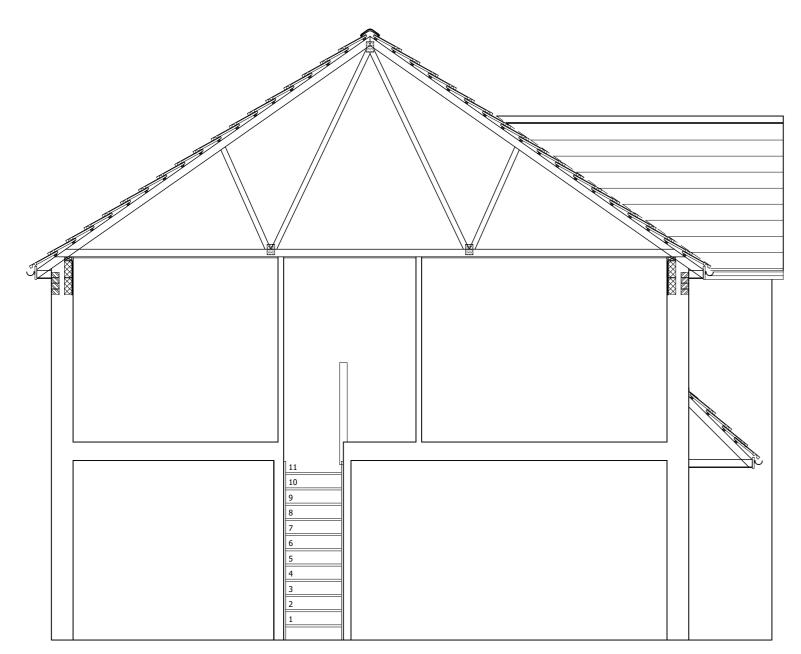




EXISTING LEFT SIDE ELEVATION

Internal First Floor Level (+2.620m)

Internal Ground Floor Level (+0.000m)



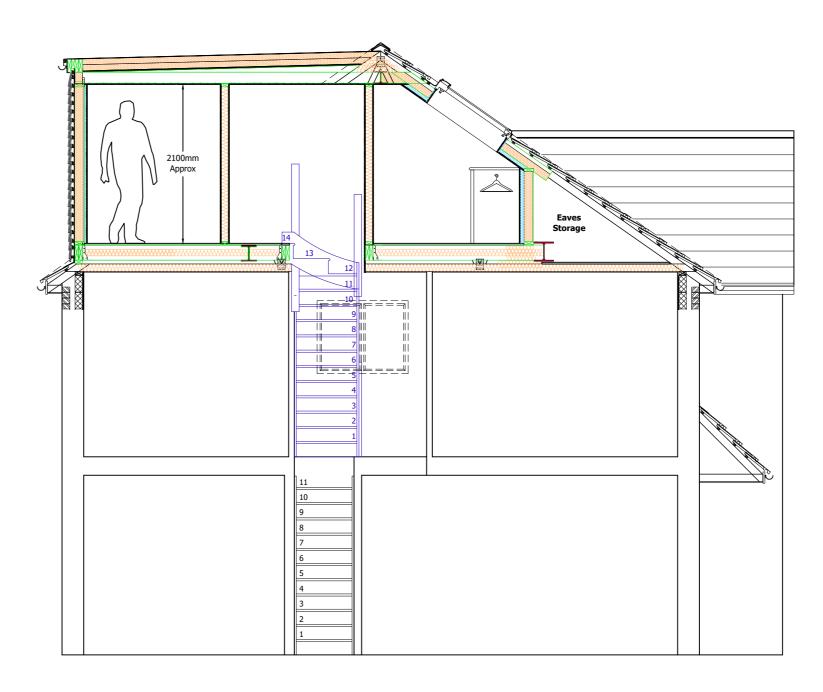
EXISTING SECTION A-A



Internal Loft Floor Level (+5.443m)

Internal First Floor Level (+2.620m)

Internal Ground Floor Level (+0.000m)



PROPOSED SECTION A-A

© Copyright.

This drawing is the subject of Intellectual Property Rights including copyright and design rights. You must not reproduce, copy, loan or submit this drawing to any other party without the written consent of the

Dimensions whether scaled or figured are for Planning & Building Control approvals only. The General Contractor is responsible for the verification of all dimensions on site and must inform the author of any discrepancies prior to the setting out or ordering of materials.

IT IS THE HOME OWNERS RESPONSIBILITY TO OBTAIN PARTY WALL, LINE OF JUNCTION OR NOTICE OF ADJACENT EXCAVATION AGREEMENTS.

Client Name (s):

Mr & Mrs Sample

Site Address:

1 Sample Road Sample Town SAM PLE

Local Authority:

Bracknell Forest

Project Description:

Drawing Title:

Existing & Proposed Sections A-A

Drawing Number: Revision:

Drawing 6

Date issued:

Drawn by:

00/00/0000

